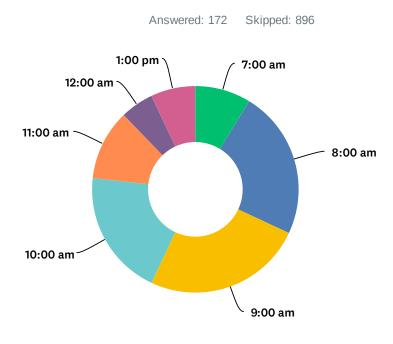


Q28 Enter y	your	child's	category	of	play
-------------	------	---------	----------	----	------

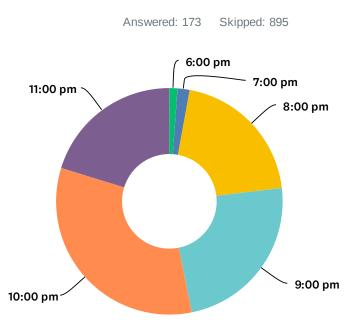
	U15 AAA	U16 AAA	U18 AAA	U15 AA	U18 AA	U13 AA	TOTAL	WEIGHTED AVERAGE
(no label)	10.98% 19	11.56% 20	8.67% 15	21.97% 38	10.40% 18	36.42% 63	173	4.18

Q29 What is the earliest reasonable start time for games on weekends



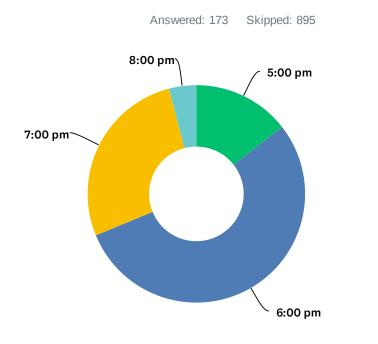
	7:00 AM	8:00 AM	9:00 AM	10:00 AM	11:00 AM	12:00 AM	1:00 PM	TOTAL	WEIGHTED AVERAGE
(no label)	8.72% 15	23.26% 40	25.00% 43	19.77% 34	11.05% 19	5.23% 9	6.98% 12	172	4.45

Q30 What is the latest reasonable end time for games on a weekend



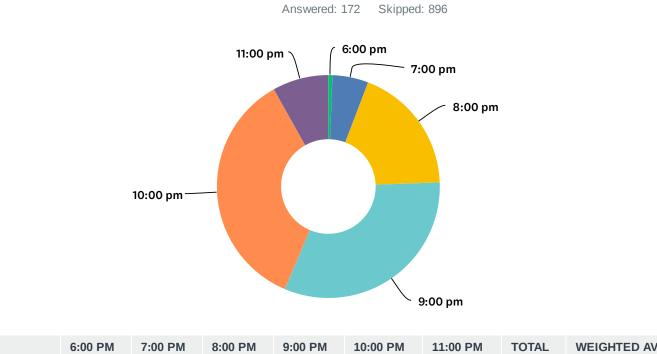
	6:00 PM	7:00 PM	8:00 PM	9:00 PM	10:00 PM	11:00 PM	TOTAL	WEIGHTED AVERAGE
(no label)	1.16% 2	1.73% 3	20.23% 35	23.70% 41	32.95% 57	20.23% 35	173	4.46

Q31 What is the earliest reasonable start time for games on a weekday



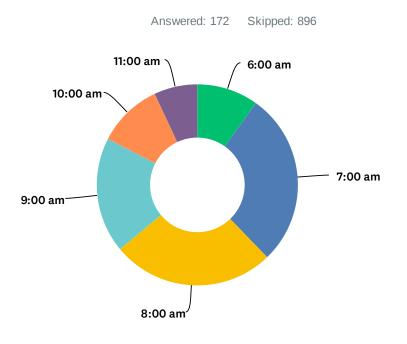
	5:00 PM	6:00 PM	7:00 PM	8:00 PM	9:00 PM	TOTAL	WEIGHTED AVERAGE	
(no label)	14.45% 25	54.34% 94	27.17% 47	4.05% 7	0.00% 0	173		1.90

Q32 What is the latest reasonable end time for games on a weekday



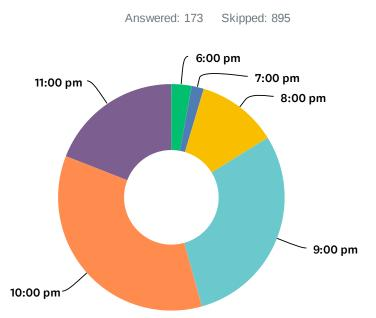
	6:00 PM	7:00 PM	8:00 PM	9:00 PM	10:00 PM	11:00 PM	TOTAL	WEIGHTED AVERAGE
(no label)	0.58% 1	5.23% 9				8.14% 14	172	4.21

Q33 What is the earliest reasonable start time for practice on weekends



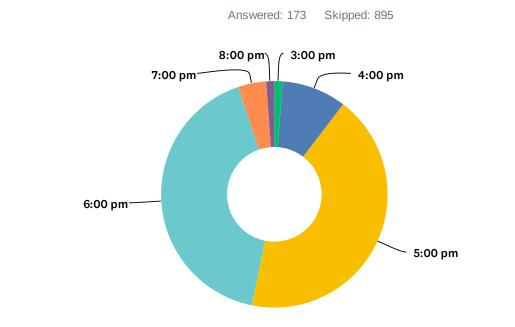
	6:00 AM	7:00 AM	8:00 AM	9:00 AM	10:00 AM	11:00 AM	TOTAL	WEIGHTED AVERAGE
(no label)	9.88% 17	27.91% 48	26.16% 45	18.60% 32	10.47% 18	6.98% 12	172	3.13

Q34 What is the latest reasonable end time for practice on weekends



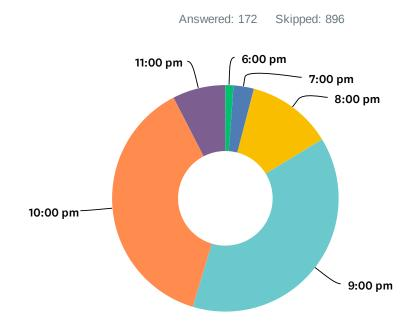
	6:00 PM	7:00 PM	8:00 PM	9:00 PM	10:00 PM	11:00 PM	TOTAL	WEIGHTED AVERAGE
(no label)	2.89% 5	1.73% 3	11.56% 20	29.48% 51	35.26% 61	19.08% 33	173	4.50

Q35 What is the earliest reasonable start time for practice on a weekday



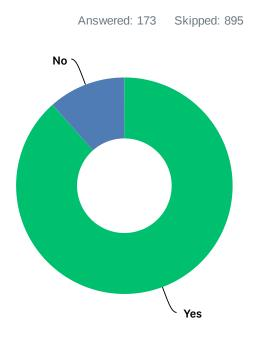
	3:00 PM	4:00 PM	5:00 PM	6:00 PM	7:00 PM	8:00 PM	9:00 PM	TOTAL	WEIGHTED AVERAGE
(no label)	1.16%	9.25%	42.77%	41.62%	4.05%	1.16%	0.00%		
	2	16	74	72	7	2	0	173	3.42

Q36 What is the latest reasonable end time for practice on a weekday



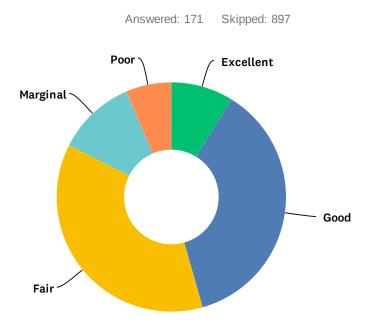
	6:00 PM	7:00 PM	8:00 PM	9:00 PM	10:00 PM	11:00 PM	TOTAL	WEIGHTED AVERAGE
(no label)	1.16% 2	2.91% 5	12.21% 21	38.37% 66	37.79% 65	7.56% 13	172	4.31

Q37 Hockey Edmonton allocates practice ice to the elite clubs yearly for the club to schedule their teams. Would you prefer your club to assign the same practice day(s) to your team all season?



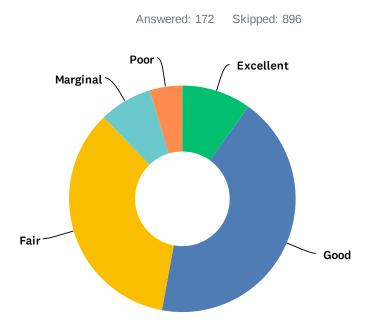
ANSWER CHOICES	RESPONSES	
Yes	88.44% 153	3
No	11.56% 20	С
TOTAL	173	3

Q38 Please rate Hockey Edmonton's Ice Management Committee job of managing hockey games, practice schedules and your expectations



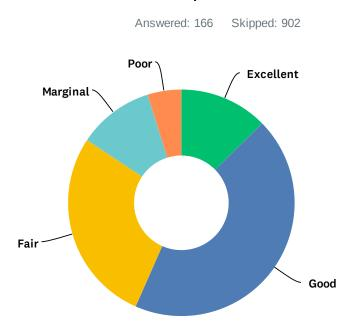
	EXCELLENT	GOOD	FAIR	MARGINAL	POOR	TOTAL	WEIGHTED AVERAGE
(no label)	8.77% 15	36.84% 63	36.84% 63	11.11% 19	6.43% 11	171	2.70

Q39 Please rate the timeliness and effectiveness of the communications you receive from Hockey Edmonton



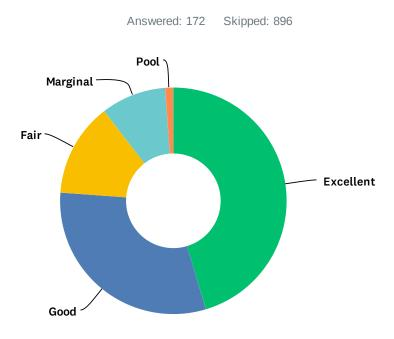
	EXCELLENT	GOOD	FAIR	MARGINAL	POOR	TOTAL	WEIGHTED AVERAGE
(no label)	9.88% 17	43.02% 74	34.88% 60	7.56% 13	4.65% 8	172	2.54

Q40 Please rate our staff's responsiveness and effectiveness to your inquiries.



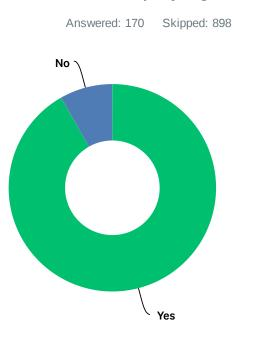
	EXCELLENT	GOOD	FAIR	MARGINAL	POOR	TOTAL	WEIGHTED AVERAGE
(no label)	12.65% 21	43.98% 73	27.71% 46	10.84% 18	4.82% 8	166	2.51

Q41 How would you rate your coaching staff's ability in helping your child improve and enjoy hockey



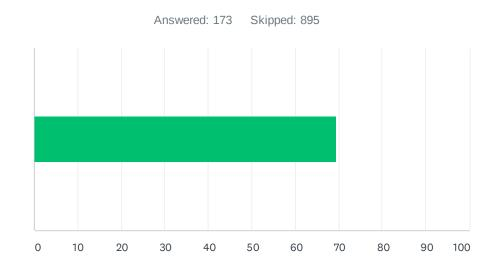
	EXCELLENT	GOOD	FAIR	MARGINAL	POOL	TOTAL	WEIGHTED AVERAGE
(no label)	45.35% 78	30.81% 53	13.37% 23	9.30% 16	1.16% 2	172	1.90

Q42 Did your child have fun playing in Hockey Edmonton



ANSWER CHOICES	RESPONSES	
Yes	91.76%	156
No	8.24%	14
TOTAL	:	170

Q43 How likely are you to recommend Hockey Edmonton to your friends?



ANSWER CHOICES	AVERAGE NUMBER	TOTAL NUMBER	RESPONSES
	69	12,017	173
Total Respondents: 173			